

Frequency Agile Wireless Microphone System

Receiver Features

- Optimized channel groups allow up to 16 systems to operate simultaneously in one frequency band. For groups larger than 16, EV can help with the coordination and custom groups are easily programmed.
- Programmable in 25 kHz steps across 24 MHz operating bandwidth, there are over 950 possible channels so you can always find a clear channel.
- Advanced ClearScan,[™] automatic group and channel selections, allows quick, simple setup.
- Backlit LCD Display shows the Sound Engineer the Group/Channel, transmitter battery status, diversity operation, RF and Audio level meters, and space for a custom name (2 lines, 10 characters each).
- Specially designed "Sound Check" mode provides the ability for one person to walk test the microphone in the performance space with tangible results.
- Patented DSP Posi-Phase[™] Diversity System for maximum range and audio quality.
- Balanced XLR microphone output and 1/4 inch unbalanced adjustable line level output to match the application.
- Rackmount hardware included.
- Three-Year Limited Warranty.

Optional APD-4 Antenna Distribution System

- Drives up to four RE-1 diversity receivers using a single pair of antennas to conserve rack space and eliminate the "antenna farm". (8 TNC output and 2 front mount antenna cables included, 1/2 wave antennas sold separately.)
- Supports "cascade" arrangement of multiple APD-4 splitters to allow you to drive up to 16 receivers using just 2 antennas.
- Power outputs for up to four receivers help conserve power strip space. (4 cables included)

Transmitter Features

- Unique "smart" battery circuit in the transmitters means there is no way to put the battery in wrong.
- LCD display and the same four control buttons as the receiver so programming a channel or frequency is quick and easy.
- Low battery LED will light when the battery needs changing and you can check the battery level every time you turn on the transmitter.
- One on/off switch that also acts as a mute, great for pauses in presentations and worship services.
- On/off button can be disabled to prevent accidental turnoffs during a performance.
- Normal and High power transmit means you use just enough power for the application, which maximizes the number of simultaneous systems and limits RF spill over into adjacent buildings/theaters.

Handheld Features

- Interchangeable microphone head allows a choice of elements to fit the vocalist's style and environment.
- N/DYM® 767a premium dynamic vocal microphone with VOB™ (Vocal-Optimized Bass), excellent gain before feedback for high SPL stages.
- The new RE-510 premium condenser vocal microphone for experienced vocalists, spoken word and quieter stages.
- Internal 1/2 wave antenna for excellent range and it stays out of harms way.
- An over-molded Warm-Grip[™] handle reduces handling noise and encourages proper microphone technique for better performances.

Bodypack Features

- Cast magnesium housing weighs only ounces but is durable enough to take the pounding on tour.
- Detachable 1/4 wave antenna allows for easy replacement or using different antenna options.
- Cell phone style beltclip included for quick and easy attachment. Optional pouches also available for wearing under costumes or for more vigorous applications.
- EV has a wide selection of lapel and headworn microphones and microphone accessories to go with the RE-1 bodypack transmitter.

Unique Bodypack Features for Guitar Applications

- Dual band compander circuit provides the audio bandwidth required to cover the lows of a bass guitar to the highs of a solid body.
- Mic/Instrument switch adds a 20 dB pad in the transmit path so the standard bodypack can be used for microphone and quitars.
- Guitar patch cord featuring George L's® cable with soderless, interchangeable right angle and straight plugs included to fit your guitar.



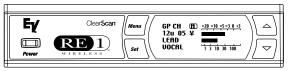
CSR-1000 Receiver		
Controls Front Panel: Rear Panel:	On/Off, Menu, Set, Up, Down Buttons 1/4 inch output level	
Indicators LCD Backlit Display:	Group, Channel, Diversity, Label, Set-up Transmitter Battery Level, Audio Signal Amplitude and RF Signal Strength, Squelch	
Connectors Back Panel:	1/4 inch unbalanced adjustable line level output XLR balanced mic level output USB programming port	
Antennas:	Detachable 1/4 wave	
RF Specifications Frequency Range:	A Band 680 – 704 MHz (TV Channels 49-52) B Band 722 – 746 MHz (TV Channels 56-59)	
Number of Channels:	950 possible (programmable in 25kHz steps)	
Diversity:	DSP SecurePhase True Diversity	
Receiver Type:	Synthesized PLL Agile UHF	
RF Sensitivity:	<0.8uV for 12 dB SINAD	
FCC Type Acceptance:	Approved under Part 15	
Audio Specifications Frequency Response:	100 – 15 kHz +/- 2 dB Microphone 30 – 15 kHz +/- 2 dB Instrument	
Audio Output Level: Line Level Balanced	8 mV - 0.775V RMS @ 100 k ohm load -20 dBV max (@ 40kHz deviation)	
Distortion:	Less than 0.5% (@ 1kHz, 40 kHz deviation)	
Signal to Noise Ratio:	> 110 dB(A)	
Dynamic Range:	>100 dB	
General Specifications Power Supply:	External 12 VAC 750mA in-line with cord	
Size:	1.72 in. H x 7.50 in. W x 8.38 in. D 43.69 mm H x 190.50 mm W x 212.85 mm D	

CSB-1000 Body	oack Transmitter
Controls:	Power On/Off, Audio Gain Adjustment with 40 dB range, Transmit Power Switch, Microphone/Instrument Switch (0,-20 dB), Menu, Set, Up, Down Buttons
Indicators:	Red LED Low Battery Indicator, LCD displays one of the following: Channel/Group, Frequency, or Battery Level
Battery Life:	8 hours with 9V alkaline typical
Antenna:	External 1/4 wave detachable
Connector:	TA4F input for microphone Pin 1 ground, Pin 2 Mic input Pin 3 +5V Bias, Pin 4 +5V through 3k ohm
RF Output: Normal: High:	5 mW typical 50 mW typical
Case Material:	Cast Magnesium
Size:	4.4 in. H x 2.6 in. W x 0.9 in. D 111 mm H x 66 mm W x 23 mm D

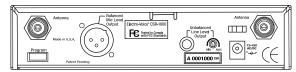
CSH-1000 Handheld Transmitter		
Controls:	Power On/Off, Audio Gain Adjustment with 26 dB range Transmit Power Switch, Menu, Set, Up, Down Buttons	
Displays:	Red LED Low Battery Indicator, LCD displays one of the following: Channel/Group, Frequency, or Battery Level	
Battery Life:	8 hours with 9V alkaline typical	
Antenna:	Internal 1/2 wave	
Microphone Elements:	EV N/D 767a Dynamic or RE-510 Condenser	
RF Output: Normal: High:	5 mW typical 50 mW typical	
Size:	10.5 in. (26.8 cm) long	



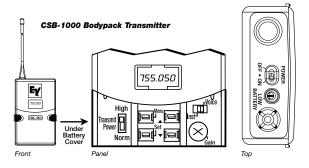
CSR-1000 Receiver

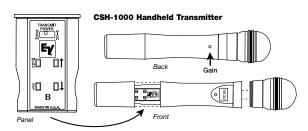


Front



Back





RE-1 Accessories and Parts

	Model #	Order #
Omnidirectional MicroMini™ Lapel Mic:	RE90TX	71753318
Unidirectional MicroMini™ Lapel Mic:	ELM-33S	70926001
Crown® CM-311 Headworn Uni Mic:	HM311	HM311
Headworn Cardiod Condenser Mic:	HM7	HM7
1/4 Wave Rx Antenna 600-746 (A/B):	ANU-14	879010
1/2 Wave Rx Antenna (A) (680-730 MHz):	CLA-5 (GREEN)	870658-5
1/2 Wave Rx Antenna (B) (720-760 MHz):	CLA-6 (ORANGE)	870658-6
1/2 Wave Antenna Bracket:	AB-2	71138000
Antenna /Pwr Distribution (A/B) (600-780 MHz):	APD- 4	APD4
Termination Plug For APD-4:	TP-2	650095
Directional Rx Antenna (450-900 MHz):	LPA-500	LPA500
Low Loss Coaxial Antenna Cable:	CXU-25 ft CXU-50 ft CXU-75 ft CXU-100 ft	71151025 71151050 71151075 71151100
1/4 Wave Bodypack Tx Antenna (A):	AN-Flex A (GREEN)	879220-4
1/4 Wave Bodypack Tx Antenna (B):	AN-Flex B (RED)	879220-5
1/4 Wave Super-Flex Tx Antenna (A):	AN-Sflex A (GREEN)	879538-4
1/4 Wave Super-Flex Tx Antenna (B):	AN-Sflex B (RED)	879538-5
Bodypack Pouch:	WP-1000	879553
Guitar Cord:	MAC-G2	879526
767a Dynamic Head for CSH-1000:	RC767A	71837000
RE510 Condenser Head for CSH-1000:	RC510	71839000
Mic Stand Adapter for CSH-1000:	MSA-1000	879564



STEP UP TO ELECTRO-VOICE®

12000 Portland Avenue South Burnsville, Minnesota 55337 1-800-392-3497 www.electrovoice.com